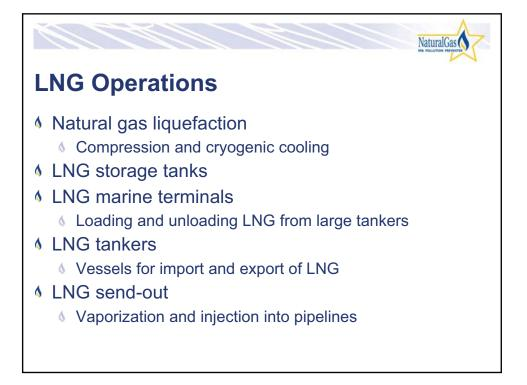
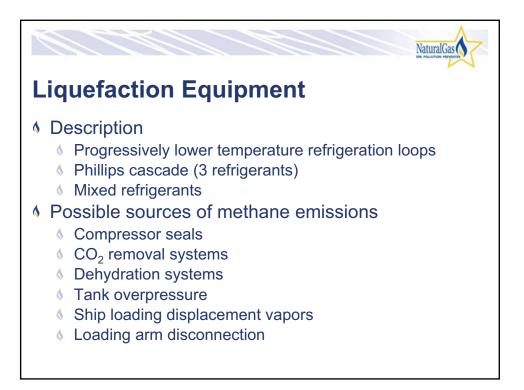
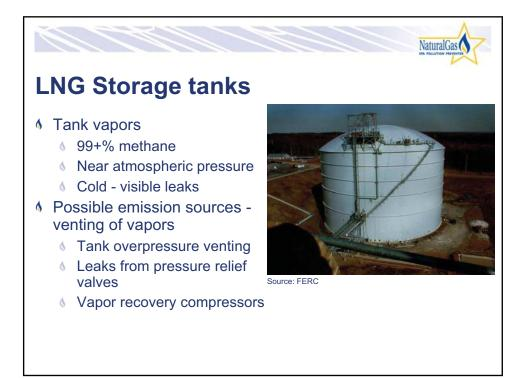


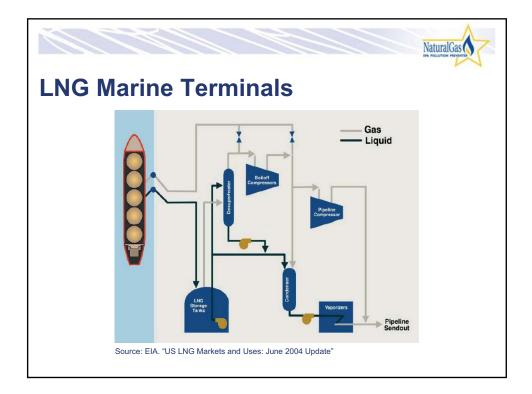
				NaturalGas
Emission S	Sources			
	LNG Emis (Combined S	sion Sources ources by Ty		
	Export Terminal	Import Terminal	Storage	Trucking
Ship in Transit	Х	Х		
Ship Unloading		Х		
Ship Loading	Х			
Terminal Operations	Х	Х		Х
Storage Tanks	Х	Х	Х	
Boiloff Gas Recovery	Х	Х	Х	
Sendout (pumps, vaporizers)		Х	Х	
Liquefaction	Х		Х	
Vehicle Fuel			Х	Х



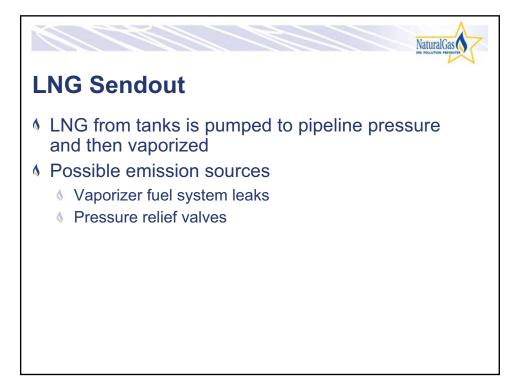




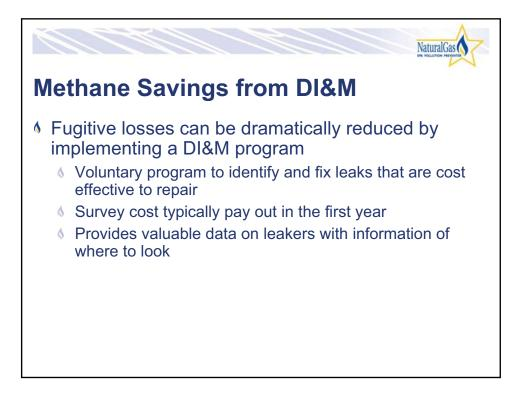












			Nat			
covery through DI&M Profitabl						
Repair the Cost Effective Components						
Component	Value of Lost Gas <sup>1</sup> (\$)	Estimated Repair Cost (\$)	Payback (Months			
Plug Valve: Valve Body	29,496	200	0.1			
Union: Fuel Gas Line	28,362	100	0.0			
Threaded Connection	24,374	10	0.0			
Open-Ended Line	16,238	60	0.0			
Compressor Seals	13,493	2,000	1.8			
Gate Valve	11,034	60	0.1			
<sup>1</sup> Based on \$7/Mcf gas price						

