Methane to Markets

Assessing Landfill Methane Utilization Project Potential at Disposal Sites in India

Alex Stege, SCS Engineers

February 22, 2007 Landfill Methane to Markets Workshop Delhi, India



Presentation Topics

- Assessing landfill methane utilization project potential at disposal sites in India
- International landfill biogas models
- Modeled biogas recovery for landfills in Delhi, Mumbai, Ahmedabad, and Kolkata using preliminary data
- Site visits to Hyderabad and Delhi landfills
- Preliminary estimates of biogas recovery and project potential based on data from landfill site visits



Assessing Landfill Methane Project Potential

- Purpose of assessment study:
 - Preliminary screening tool to find sites suitable for full pre-feasibility study
 - Provides preliminary estimates of potential landfill biogas recovery rates
 - Examines landfill biogas project options
 - Identifies potential barriers to project implementation



Elements of an Assessment Study

- Site visit to collect data:
 - Disposal rates historical and future
 - Waste composition data
 - Landfill area, depth, liner, soil cover
 - Disposal practices, sequencing, compaction
 - Site security and scavengers
 - Leachate generation
 - Distances to potential end users, electricity substations
 - Identify potential landfill biogas ownership issues
- Preparation of a landfill biogas model
- Discussion of project options: direct use, electricity generation, flaring only
- Discussion of barriers to project development



Landfill Biogas Models – U.S. EPA

LandGEM:

 Landfill gas emissions model (v. 3.02, 2005) – firstorder decay biogas generation equation:

About LandGEM:

First-Order Decomposition Rate Equation:

Where,

$$Q_{CH_4} = \sum_{i=1}^{n} \sum_{j=0.1}^{1} k L_o \left(\frac{M_i}{10} \right) e^{-kt_{ij}}$$

- Q_{CH_4} = Methane emission rate
- M = annual waste disposal (tonnes)
- k = methane generation (decay) rate (1/year)
- Lo = potential methane generation capacity (m³/tonne)
- Default k and Lo values developed for U.S. landfills: (regulatory vs. inventory; wet vs. dry sites)



Landfill Biogas Models – U.S. EPA (LMOP)

- Mexico Biogas Model (EPA, 2003)
 - Model Lo derived from U.S. EPA inventory value based on Mexico's average waste composition
 - Model k values based on precipitation
 - Single k implies all waste types decay at same rate
 - Tends to over-estimate generation after closure
- Central America Biogas Model (available in April 2007)
 - Model Lo derived from Mexico Model value for each country based on waste composition
 - Model k values for wet (0.23/year) vs. dry (0.023/year) organic waste
 - Accounts for large differences in decay rates between
 waste types more conservative post-closure projections



Landfill Biogas Models – IPCC

IPCC spreadsheet model (IPCC, 2006)

- Used to estimate country or region-specific methane emissions, but can be modified to model landfills
- First order decay model with IPCC equation for methane generation per tonne of waste (Lo equivalent)
- Default waste composition values are available for every region in the world
- Assigns k values based on 4 climate categories (temperate wet and dry; tropical wet and dry)
- Uses different k values for each of 4 organic waste categories
 - Limited range of values implies decay rates for different waste types effect each other



Landfill Biogas Models – Proprietary

- Hybrid 1st Order Decay Model
 - Derives Lo from U.S. value based on waste composition
 - Assigns 3 k values to organic waste fractions that vary with precipitation based on:
 - Fixed ratios of fast to medium to slow waste decay rates
 - High range of values (>IPCC Model ratios) based on laboratory studies
 - Implies different waste types' decay rates are independent of each other



Estimating Biogas Recovery – Collection Efficiency

- Model projects generation (or maximum recovery potential), not expected recovery
- Collection efficiency =

Amount of landfill biogas collected Amount of landfill biogas generated

- Collection efficiency based on:
 - Facility type (sanitary landfill vs. unmanaged dump)
 - Waste depth, extent of soil cover, liners
 - Waste characteristics and leachate (permeability)
 - Type/design of collection system; extent collection system covers waste volume
 - Collection system operation



Landfill Biogas Recovery Rates

- Landfill biogas recovery = model estimate of generation x % collection efficiency
- Maximum achievable collection efficiencies:
 - Engineered and sanitary landfills: ~60-95%
 - Open and managed dump sites: ~30-60%





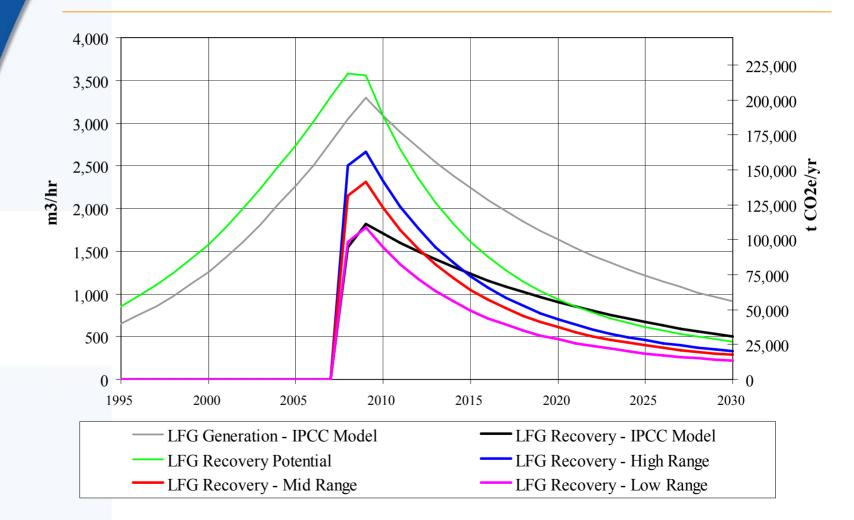


Landfill Biogas Modeling Challenges for India's Sites

- Assigning appropriate values for model k, Lo, and collection efficiency
 - Need to reflect India's waste composition
 - Developing countries have much higher % of food waste, lower % of paper and wood
 - Need to reflect India's climate
 - Account for very wet climate in tropical regions
 - Error in estimating collection efficiency can be >> error in model estimate of generation
 - Account for landfill design and operations, waste depth, and soil cover
 - Leachate nearly always a problem

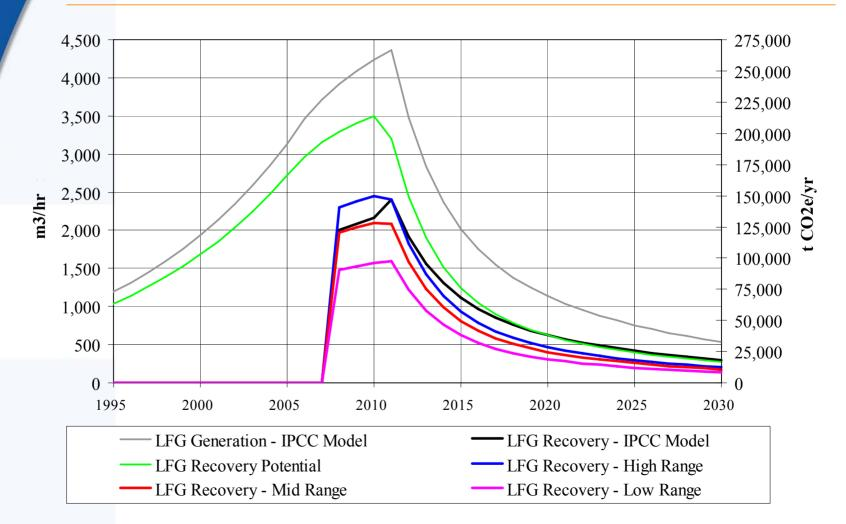


Landfill Biogas Generation and Recovery – Gazipur Landfill, Delhi



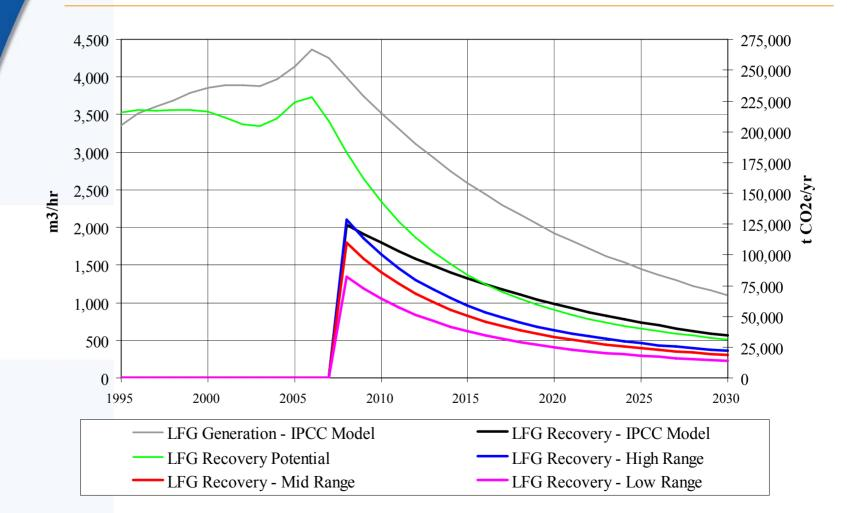


Landfill Biogas Generation and Recovery – Gorai Landfill, Mumbai



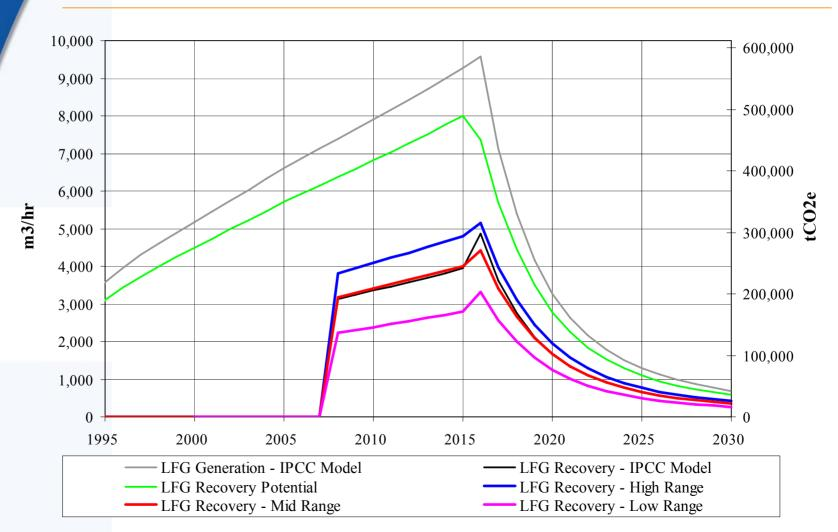


Landfill Biogas Generation and Recovery – Pirana Landfill, Amhedabad





Landfill Biogas Generation and Recovery – Dhapa Landfill, Kolkatta



Data Collected from Autonagar Landfill, Hyderabad

Waste disposal and composition data

- 400 1800 tonnes/day disposed (no records available)
- Approximately 2.6 million m³ volume remains today
- Over 50% inert waste disposed 1984-1997
- Site closed in 2005

Landfill characteristics:

- Waste area = 45 acres
- Waste depth averages 10-15 m; no uniform depth
- Limited waste compaction; density ~650 kg/m3
- No soil cover, shallow depth, and fires created aerobic conditions "semi-aerobic" dump site
- Currently mining the LF for compost
- Closest potential end users: truck transfer depot with maintenance, welding ~0.5 km
- Closest electrical substation = ~1 km



Landfill Site Visit - Autonagar Landfill, Hyderabad





Landfill Site Visit - Autonagar Landfill, Hyderabad



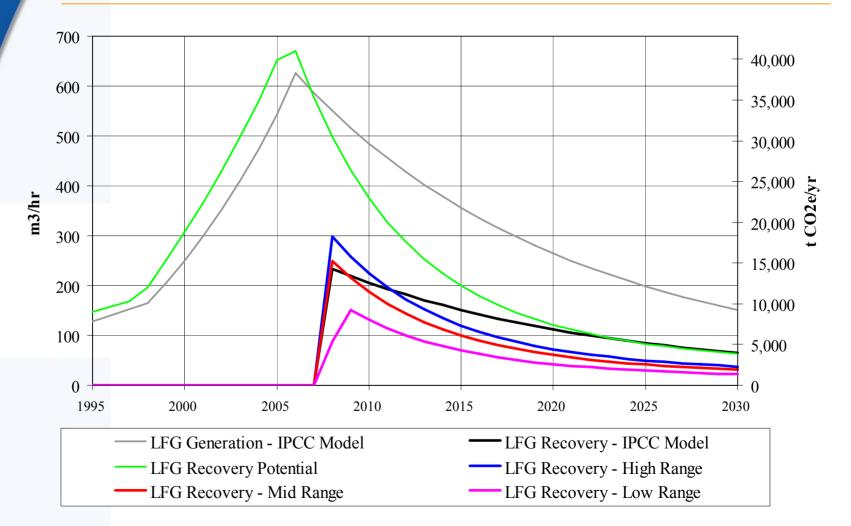


Landfill Site Visit - Autonagar Landfill, Hyderabad





Landfill Biogas Generation and Recovery – Autonagar Landfill, Hyderabad





Data Collected from Okhla Landfill, Delhi

Waste disposal and composition data

- Recent annual disposal rates (to be provided)
- Approximately 5.7 million tonnes in place
- Site expected to close in 2008

Landfill characteristics:

- Waste area = 54 acres
- Waste depth averages 20-25 m; depth uniform over ~50% of site
- Limited waste compaction; density range: 400-900 kg/m³
- No soil cover except C&D waste used
- Closest potential end users: cement plant and hospital adjacent to site
- Closest substation = <0.5 km</p>

















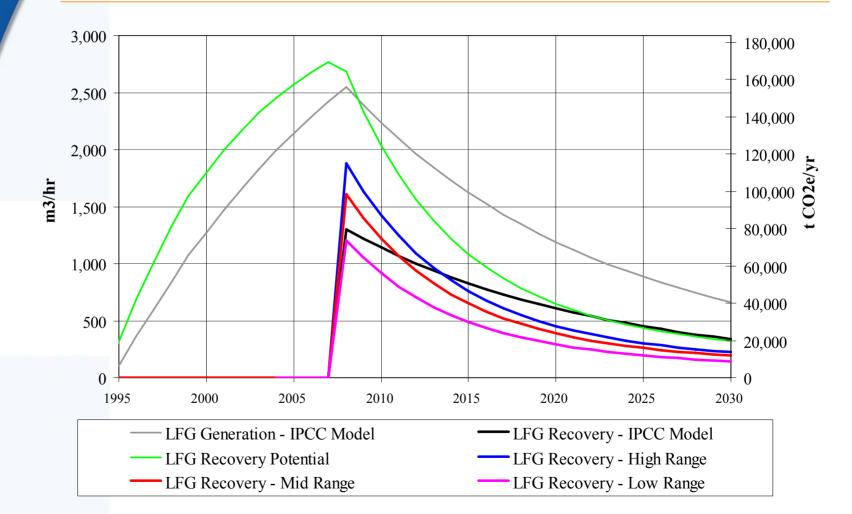








Landfill Biogas Generation and Recovery – Okhla Landfill, Delhi





Conclusions

- LMOP is developing assessments of landfill biogas utilization project potential for sites in India
 - Prepared LFG generation and recovery model projections for sites in Delhi, Mumbai, Kolkatta, Hyderabad, and Ahmedabad
 - Conducted visits to two sites for additional data to assess project potential:
 - Autonagar Landfill (Hyderabad) very limited project potential
 - Okhla Landfill (Delhi) project potential may be good if site closed and remediated



Conclusions

- Models to estimate international landfill biogas generation and recovery are available:
 - LMOP Mexico and Central America Biogas Models
 - IPCC Model
 - Models help lower uncertainty in estimating project potential, especially when site-specific data are available
- Uncertainty estimating collection efficiency represents large potential source of error
 - Site visits, followed up by field testing can provide sitespecific information and lower uncertainties



Next Steps and for More Information

- Complete Assessment Reports
- Decide if Pre-feasibility Study is to be conducted; select site; conduct study
- LMOP continuing to provide training to developing countries through M2M (www.methanetomarkets.org)
- Mexico Landfill Biogas Model currently available, Central America Landfill Biogas Model will be available at: www.epa.gov/Imop/international.htm
- IPCC Model available at: www.ipccnggip.iges.or.jp/public/2006gl/vol5.htm



Thank you!

