



The Experience with CMM Development: A Case Study Focusing on Policy from China



LIU Wenge, Vice President China Coal Information Institute

Tel/Fax: +86-10-84657838

Email: liuwenge@coalinfo.net.cn

Website: www.coalinfo.net.cn;

www.nios.com.cn

March 29, 2015

Outline





- 1. Introduction
- 2. Incentive Policies
- 3. Achievements of CMM Development in China
- 4. Experiences sharing from China

China Coal Information Institute (CCII)



China Coal Information Institute(CCII), established in 1959, is a national research organization with 413 capable staffs.

- Scope of work
- Policy study
- Periodical and Publication Press
- Technology R&D
- International Cooperation







- Safety Energy Environment
- Inter-governmental Committee of CBM/CMM Control, 2005.3

 - Ministry of Science and Technology (MOST)
 - Ministry of Finance (MOF)
 - Ministry of Human Resources and Social Security (MOHRSS)
 - Ministry of Land and Resources (MLR)
 - Ministry of Environmental Protection (MEP)





 Administrate Office: CBM/CMM Division, National Energy Administration



The 13th Meeting of Inter-governmental Committee of CMM Control in Beijing(2016.1.28)





- Guidance on Acceleration of CBM/CMM Development and Utilization (Issued by State Council), 2006
- Emission standard for CMM drainage MEP,2008
- Notice on extension of CBM foreign cooperation—MOF, COM、 NDRC、MLR;
- ❖ Important research on key tech. preventing major disasters of CMM, fire, roof in coal mine — MOST





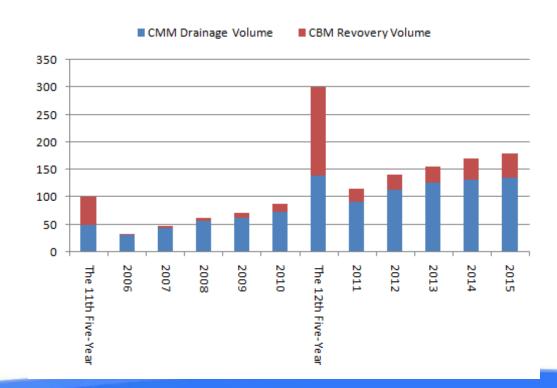
- Guidance on Further Acceleration of CBM/CMM Development and Utilization (Issued by State Council), 2013, No.93

 - Strengthen management of CMM recovery and utilization
 - Promote scientific and technological innovation
 - Strengthen organizational leadership





- CBM/CMM Development and Utilization Plan
- On Jun, 2006, NEA of NDRC issued 11th Five-Year Plan of CBM/CMM Development and Utilization
- On Nov, 2011, NEA of NDRC issued 12th Five-Year Plan of CBM/CMM Development and Utilization







2.1 Monetary Support

- 3 billion RMB National Debt Fund for safety technical innovation since 2005
- 30 billion RMB allotted (till 2016), 100 billion counterpart funding
- Safety fee, as cost before tax15-20Yuan/t (40/t Shanxi; 60/t Huainan)
- M2M, CDM, VER, etc.







2.1 Monetary Support

- Loan 2146: Coal Mine Methane Development
- CMM/CBM production, capture and utilization in Jincheng
- 120 MW CMM PP; CMM drainage; CBM surface well development (underground directional drilling)
 - CMM PP is the largest in the world
 - o 182 million m³/yr CMM/CBM capture; replace 291,000 t/yr of coal
 - Emission of reduction of 2.77MMT CO2e
 - Financial subsidies of RMB36.8 million /a







2.2 Preferential Tax

- Exempt prospecting, mining right fee, don't levy royalty tentatively till
 2020
- Levy First and Return Later for VAT on CBM/CMM sale. Don't levy income-tax if return VAT spent on tech. R&D and enlarging production
- Accelerate the depreciation of special equipments







2.2 Preferential Tax

- Tax credit from income tax increment to prior year by 40% investment of loans or self-owned funds spent on purchase the equipments made in China
- 50% cost of research on new tech. or process is allowed to deduct from the sum before income tax
- Exemption from import duties and import-related VAT for equipments, instruments, spare parts, tools





2.3 Finance Subsidy

- (1) Power generation
 - Encourage to use >500 kW unit
 - Not to participate in the biding market, not to undertake the task to peak adjust of power grid
 - Refer to biomass power price with subsidy of 0.25RMB/kWh







2.3 Finance Subsidy

(2)Household use

- Price to be determined in negotiations
- Not to enter the city gas grid: consultation; enter grid: refer to calorific heat value compared with the NG.
- Subsidies, 0.2 RMB/m³ from Central Gvt., from Local Gvt.;

Current: 0.3RMB/m³, notice from Administrate Office of CMM, 2016







2.3 Finance Subsidy

- (3) Additional to Central Government Fiscal Subsidy, Provincial Fiscal Subsidy Provided
 - Shanxi Province and Shaanxi Province increase provincial fiscal funding subsidy of 0.1 RMB/m³.
 - Hunan Province subsidize 0.15 yuan/m³ for CMM recovery, additional 0.20 yuan/m³ if the recovered CMM is utilized; New built CMM power generation plant with installed capacity of 500kW or more will get subsidy of 800,000 RMB/plant; CMM power generation plant with installed capacity of 300kW or more will get subsidy of 500,000 RMB/plant.



Coal Mine Methane Polices Comparison

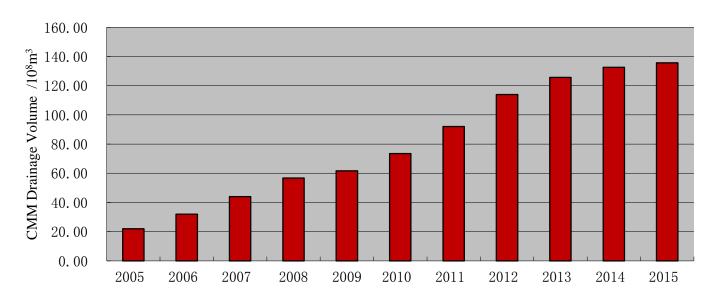
Item	New	Old	Change
Prospecting Mining Right	Exempt till 2020	Exempt, 1st Y; half, 2nd-3rd Y;25%, 4th-7th Y;	Improve
Royalty	Exempt	0-3%, if <1 billion m3, 0%	Improve
VAT	Levy first and return later	Foreign 5%; Domestic 13% return 8%.	Improve
Income Tax	Exempt, IF Research on equipment, new tech. or process	Exempt in first 2 yrs, half following 3 yrs	Improve
Tariffs	Exempt	Exempt	Same
Depreciation	Double declining balance method or the sum of the years	>6 yrs	Improve
Subsidies	Power: biomass 0.25/kWh Household: 0.3/m ³	Household: 0.2/m ³	Improve

^{*:} $1\sim3$ yr: 100Yuan/Km2.a; >4 yr: +100/a, but Sum<500Yuan;



3.1 Rapid Growth of CMM Drainage

- ➤In 2015, CMM drainage volume reached 13.568 Bm3
- > increased by 516% compared with that in 2005, and increased by 84.6% compared with that in 2010.

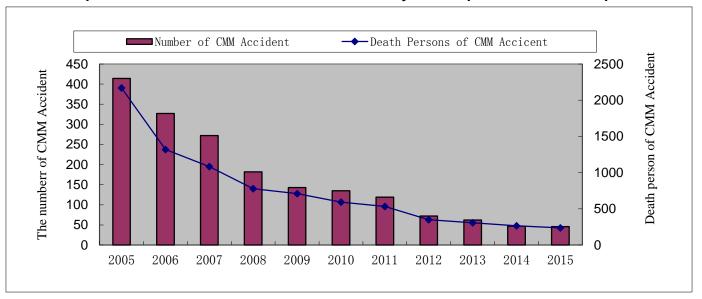


The CMM drainage volume from 2005 to 2015



3.2 Decreases of CMM accidents and deaths

- ➤In 2015, the number of gas accidents in coal mines was 46, reduction of 368 accidents compared with that in 2005, and 89 accidents compared with 2010.
- ➤ The deaths caused by these accidents was 237 in 2015, dropped by 1934 persons compared with that in 2005, and by 356 persons compared with 2010.

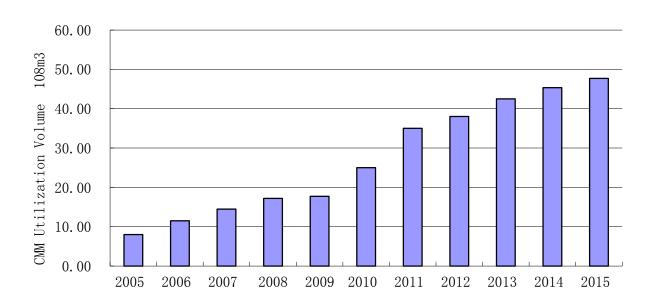


The number of gas accidents and Death person form 2005 to 2015



3.3 Remarkable increase of CMM utilization

- ➤In 2015, CMM utilization volume reached 4.77 Bm³
- ➤In 2015, Increased by 496% compared with that in 2005. and increased by 90% compared with that in 2010.



The CMM utilization volume from 2005 to 2015



3.4 CMM different utilization methods

➤ By the end of 2015, total installed capacity of CMM power generation in China are over 2800 MW.





CMM for Civil Use

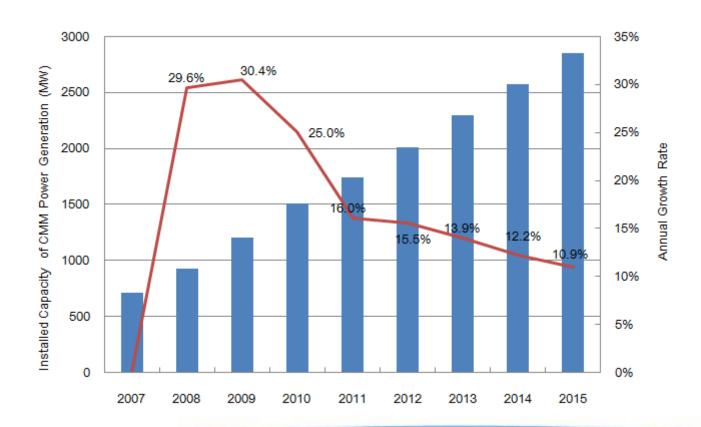






3.5 CMM Power Generation

Installation growth rapidly at early stage, but by the effect of the low CER price, the installation of CMM power generation growth rate become slowly.





4. Experiences sharing from China

- 4.1 Inter-governmental organization plays a strong role
- 4.2 Strong comprehensive incentive policies must be applied
- 4.3 Finance Support is critical to projects
- 4.4 Advanced technologies are needed for different geological conditions

2016 The16th International Symposium and Exhibition on CBM/CMM in China

July 27-29, 2016, Jincheng, Shanxi, China







Featured: Field Trip & Exhibition







Thank you

欢迎访问煤炭信息研究院 Welcome to visit CCII

For more information, please contact us.

Http://www.coalinfo.net.cn
Http:// www.nios.com.cn